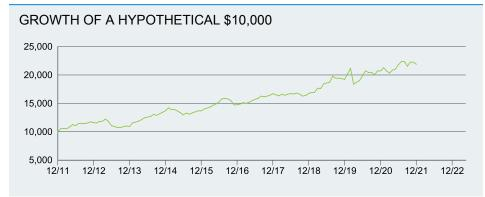
BBN

As of 31-Dec-2021

The Trust's primary investment objective is to seek high current income, with a secondary objective of capital appreciation. The Trust seeks to achieve its investment objectives by investing primarily in a portfolio of taxable municipal securities, which include "Build America Bonds".

BlackRock Announces Changes to Non-Fundamental Investment Policies and Name for BlackRock Build America Bond Trust



The chart illustrates the growth of a hypothetical \$10,000 investment in the fund's common shares based on market price beginning on the date noted with all distributions reinvested. Ending value as as of the date at the top of this document. Performance does not reflect sales charges or fees that may be incurred. **Past performance is no guarantee of future results.**



Premium-discount graph illustrates the amount by which the market price trades above or below net asset value.

PERFORMANCE

	1 Year	3 Year	5 Year	10 Year	Since Inception
Net Asset Value	5.73%	10.11%	8.78%	8.41%	9.73%
Market Price	2.75%	13.85%	10.51%	9.15%	9.62%

Returns for less than one year are not annualized. Performance data quoted represents past performance of common shares and does not guarantee future results. Investment return and principal value of an investment will fluctuate so that an investor's shares may be worth more or less than the original cost. The fund's market price and net asset value will fluctuate with market conditions. All return data assumes reinvestment of all distributions. Current performance may be lower or higher than the performance data quoted. For more information, please refer to www.blackrock.com.Returns are shown net of advisory fees paid by the fund and net of the fund's operating fees and expenses. Investors who purchase shares of the fund through an investment adviser or other financial professional may separately pay a fee to that service provider. Past performance is not indicative of future results. If a Fund estimates that it has distributed more than its income and net realized capital gains in the current fiscal year; a portion of its distribution may be a return of capital. A return of capital may occur, for example, when some or all of a shareholder's investment is paid back to the shareholder. A return of capital distribution does not necessarily reflect a Fund's investment performance and should not be confused with 'yield' or 'income'. When distributions exceed total return performance, the difference will reduce the Fund's net asset value per share. Although the character of income will not be determined until the end of the fund's fiscal year, please refer to the 'Closed-End Fund Resources'' section of the BlackRock website for Section 19 notices that provide estimated amounts and sources of the fund's distributions, which should not be not be relied upon for tax reporting purposes. A Form 1099-DIV for the calendar year will be sent to shareholders to illustrate how the Fund's distributions should be reported for federal income tax purposes.

BLACKROCK®

KEY FACTS

Size of Fund (Millions) \$1	,508.6M			
Managed Assets \$2	,276.7M			
	27/2010			
Asset Class Fixed Incom				
Morningstar Category Long-Term Bond				
Lipper Classification General Bond				
P.P	Funds			
NAV Per Share	25.28			
Share Price	26.18			
Premium\Discount	3.56%			
Number of Holdings	175			
-	Monthly			
Distribution Rate**	5.63%			
Managed Assets means the total assets of the				
Trust (including any assets attributable to				
leverage) minus the sum of accrued liabilities				
(other than debt representing financial leve				
Distribution Rate is calculated by annualizing the				
most recent distribution and dividing by the fund's				
market price from the as-of-date.	e iuliu s			
TOP HOLDINGS (%)				
NEW JERSEY ST TPK AUTH TPP	<			
REV 7.102 01/01/2041	2.42			
MET GOVT NASHVILLE &				
DAVIDSON 7.431 07/01/2043	2.35			
CHICAGO IL WASTEWATER				
TRANSMISSION 6.9 01/01/2040	2.23			
FRANKLIN CNTY OHIO				
CONVENTION FACS 6.64 12/01/				
2042	2.09			
ILLINOIS ST 7.35 07/01/2035	2.04			
TOBACCO SETTLEMENT FIN				
AUTH WE 4.306 06/01/2049	1.84			
MUNICIPAL ELEC AUTH GA 6.63	7			
04/01/2057	1.80			
MUNICIPAL ELEC AUTH GA 6.65	5			
04/01/2057	1.69			
UTAH TRAN AUTH SALES TAX				
REV 5.705 06/15/2040 1.63				
REGIONAL TRANSN DIST COLO				
CTFS PAR 7.672 06/01/2040 1.56				
Total of Portfolio	19.65			
	1			

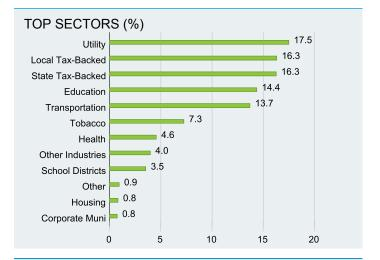
* Based on Net Assets, cash position not shown.

DISTRIBUTION HISTORY **Ex-Date** Total Distribution 12/30/21* \$0.122900 12/14/21 \$0.122900 11/12/21 \$0.122900 10/14/21 \$0.122900 09/14/21 \$0.117000 08/13/21 \$0.117000

07/14/21

* Represents January monthly distribution. Past distributions are not indicative of future distributions. **Distributions may include a return of capital. Please refer to the "Tax Information" section of the BlackRock website for Section 19 notices that provide estimated amounts and sources of the fund's distributions, which should not be relied upon for tax reporting purposes.

\$0 117000

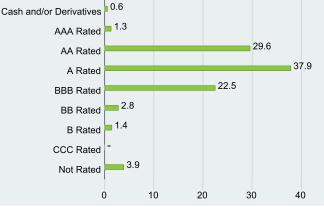


PORTFOLIO CHARACTERISTICS

Total Leverage	\$769.6M
Percent Leveraged	33.8%
Effective Duration	13.43 yrs
Yield To Maturity	4.44%
Wal To Worst	23.74 yrs
Yield to Worst	4.24%
ANNUAL EXPENSES Gross Expense Ratio Management Fee	1.20% 0.55%







1-800-882-0052 Scontact.us@blackrock.com

blackrock.com

BLACKROCK[®]

You should consider the investment objectives, risks, charges and expenses of the fund carefully before investing. The prospectus and, if available, the summary prospectus contain this and other information about the fund and are available, along with information on other BlackRock funds, by calling 800-882-0052 or from your financial professional. The prospectus should be read carefully before investing. Investing involves risks including possible loss of principal. All information and data, including portfolio holdings and performance characteristics, is as of the date at the top of this document, unless otherwise noted, and is subject to change. Note that closed-end funds often trade at a discount to NAV but may trade at a premium. There may be less information available on the financial condition of issuers of taxable municipal securities than for public corporations. The market for taxable municipal bonds may be less liquid than for other bonds. The Trust may utilize leveraging to seek to enhance the yield and net asset value of its common stock, as described in the Trust's prospectus. These objectives will not necessarily be achieved in all interest rate environments. The use of leverage involves risk, including the potential for higher volatility and greater declines of the Trust's net asset value, fluctuations of dividends and other distributions paid by the Trust and the market price of the Trust's common stock, among others. BlackRock receives credit quality ratings on underlying securities of the fund from the three major reporting agencies - S&P, Moody's and Fitch. The credit quality breakdown is provided by BlackRock by taking the median rating of the three agencies when all three agencies rate a security. BlackRock will use the lower of the two ratings if only two agencies rate a security, and BlackRock will use one rating if that is all that is provided. Securities that are unrated by all three agencies are reflected as such in the breakdown. Below investment-grade is represented by a rating of BB and Below. BlackRock converts all ratings to the equivalent S&P major rating category for purposes of the category shown. Ratings and portfolio credit quality may change over time. Unrated securities do not necessarily indicate low quality. The fund itself has not been rated by an independent rating agency. Negative weightings may result from specific circumstances (including timing differences between trade and settle dates of securities purchased by the funds)and/or the use of certain financial instruments, including derivatives, which may be used to gain or reduce market exposure and/or risk management. Certain transactions the funds may utilize may give rise to a form of leverage through either (a) additional market exposure or (b) borrowing capital in an attempt to increase investment return. The use of such transactions includes certain leverage-related risks, including potential for higher volatility, greater decline of the fund's net asset value and fluctuations of dividends and distributions paid by the fund. General market and credit risks. Debt instruments are subject to credit and interest rate risks. Credit risk refers to the likelihood that an obligor will default in the payment of principal or interest on an instrument. Financial strength and solvency of an obligor are the primary factors influencing credit risk. In addition, lack or inadequacy of collateral or credit enhancement for a debt instrument may affect its credit risk. Credit risk may change over the life of an instrument and debt instrument that are rated by rating agencies are often reviewed and may be subject to downgrade. Interest rate risk refers to the risks associated with market changes in interest rates. Interest rate changes may affect the value of a debt instrument indirectly (especially in the case of fixed rate obligations or directly (especially in the case of instrument whose rates are adjustable). In general, rising interest rates will negatively impact the process of a fixed rate debt instrument and falling interest rates will have a positive effect on price. Adjustable rate instruments also react to interest rate changes in a similar manner although generally to a lesser degree (depending, however, on the characteristics of the reset terms, including the index chosen, frequency of reset and reset caps or floors, among other factors). BLACKROCK and iSHARES are registered trademarks of BlackRock, Inc. or its subsidiaries in the United States and elsewhere. All other trademarks are the property of their respective owners. Prepared by BlackRock Investments, LLC, member FINRA. ©2022 BlackRock, Inc. All Rights Reserved.

Not FDIC Insured - No Bank Guarantee - May Lose Value

BBN-FS-1221

GLOSSARY

Effective Duration: Measures the sensitivity of the price of a bond with embedded options to changes in interest rates, taking into account the likelihood of the bond being called, put and/or sunk prior to its final maturity date. BlackRock uses a proprietary duration model which employs certain assumptions and may differ from other fund complexes. Effective Duration is measured at the portfolio level and adjusted for leverage, hedging transactions and non-bond holdings, including derivatives.

Distribution Rate: Distribution Rate is calculated by dividing the last distribution per share (annualized) by market price.

Total Leverage: The amount of borrowed funds used to purchase assets in order to enhance returns.

Percent Leveraged: Percent Leveraged represents the amount of preferred stock or tender option bonds issued in relation to total Managed Assets.

Yield to Maturity: The discount rate that equates the present value of a bond's cash flows with its market price (including accrued interest). The Fund average YTM is the weighted average of the fund's individual bond holding YTMs based on NAV. The measure does not include fees and expenses. For callable bonds, YTM is yield-to-worst

WAL to Worst: The weighted average time to receipt of principal, adjusting for embedding optionality.

Yield to Worst: The average rate of return of the portfolio at current market prices, adjusting for optionality.